LC3 - P001

Safety Light Curtain TYPE 3 - SIL 2 SILCL 2 PL d Safety Light Curtain TYPE 4* - SIL 3* SILCL 3 PL e



Resolution monoray

Range 0 ÷ 30 meters

Output 2 switches - ON/OFF

Directives 2006/42/EC - 2014/30/EC - 2014/35/EC

Standards CEI-EN 61496-1:2014 - CEI-EN 61496-2:2014

Certificate N.0068/ETI - MAC/029-2015

Light curtain Type 3 (*) self resetting with:

- EDM function = External Device Monitoring
- -TEST INPUT
- -SRS = manual start restart after an intervention and switch on the device by choosing the option SRS The light curtain is supplied in series with a connector output M12 and with orientable support brackets (SMO)
- (*) Upgrading to TYPE 4 through a control unit BOX 2/4 which implements the following functions :
- Outputs 2 switches 5A/250V (safety relays)
- Led Diagnostic for failures signalling

- EDM (External Device Monitoring)

- Contact AUX (Ausiliary) NC normally closed

PROTECTED AREAS HEIGHT

Product Code	Total Height mm H / SMO	Total Height mm H / SEA	Response time ms	Number of controlled rays
LC3 - P001	190	140	10	1



TECHNICAL FEATURES LC3 - P001 TYPE 3 - SIL 2 SILCL2 PL d / TYPE 4* - SIL 3* SILCL3 PL e Safety Category **Power Supply** $24Vdc \pm 10\%$ Absorption TX unit 80 mA max Absorption RX unit 70 mA max Output 2 switches SW1 - SW2 (ON/OFF) free from potential 0,3 Acc @ 24Vdc/ac Short circuit and overcharge through self restoring fuses. **Output Protection** After an overcharge or shortcircuit it is necessary to power off and wait some seconds before the normal working restart **LED Signallings** TX Unit - Yellow Led = Power Supply **RX** Unit Green = Active Protection 引 Red = Alarm Yellow Led = Manual Operation Note : for more insight into the light signals see Chapter INSTALLATION - WIRING - DIAGNOSTICS of INSTRUCTION MANUAL Housing Polished aluminium RAL1021

IP54 (opzional IP67 - IP69K)

 10^{-8} until to $< 10^{-7}$

22 x 36 mm

0 / +55 °C

PIN OUT CONNECTOR M12

Housing Section

Protection Degree

RX Connection

TX Connection

PFHd

Fixing

Working Temperature





- White = EDM / (SRS optional)
 Brown = + 24Vdc
- 3) Green = SW1 4) Yellow = - SW2 5) Grey = - SW2 6) Pink = - SW2
- 7) Blue =
- 8) Red = MODE Shield = \bot



male connector



1) Brown = + 24Vcc

Fully shielded cable PUR/PP - lenght 10 meters pre-wires with connector

Fully shielded cable PUR/PP - lenght 10 meters pre-wires with connector

female straight M12 8 poles (non included in the supply)

female straight M12 5 poles (non included in the supply)

SMO - orientable support brackets (standard version)

SEA - antivibrating elastic supports (optional)

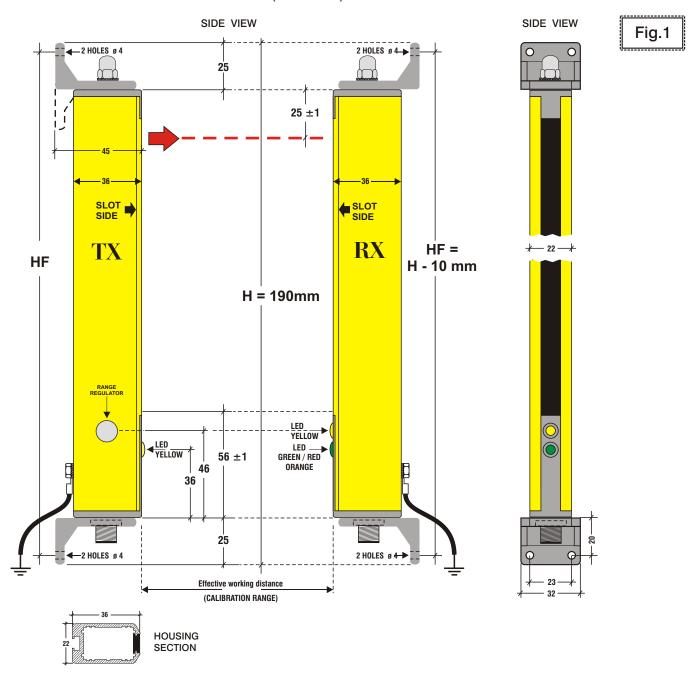
- 2) White = TEST INPUT
- 3) Blue = 4) Black = TEST INPUT
- 5) Grey = N.C.
 - Shield =

TEST INPUT = Opening contact TEST INPUT (PIN2/4) is simulated the interruption of the curtain and testing the correct opening of the outputs SW1 - SW2 of the receiving unit



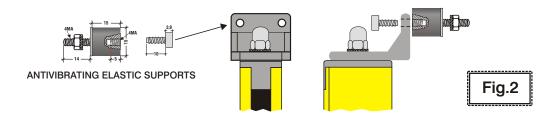
Via Pergolesi 30 - 20851 LISSONE (MB) - www.elindco.it

VERSION MOUNTING SOLUTION "SMO" (STANDARD)



KIT - 8A (accessory)

Separately you can purchase KIT - 8A (see ACCESSORIES section) consists of a box of N° 8 antivibrating elastic supports, inclusive of the respective screws, to apply to SMO brackets (upper/lower) as shown in Fig.2.

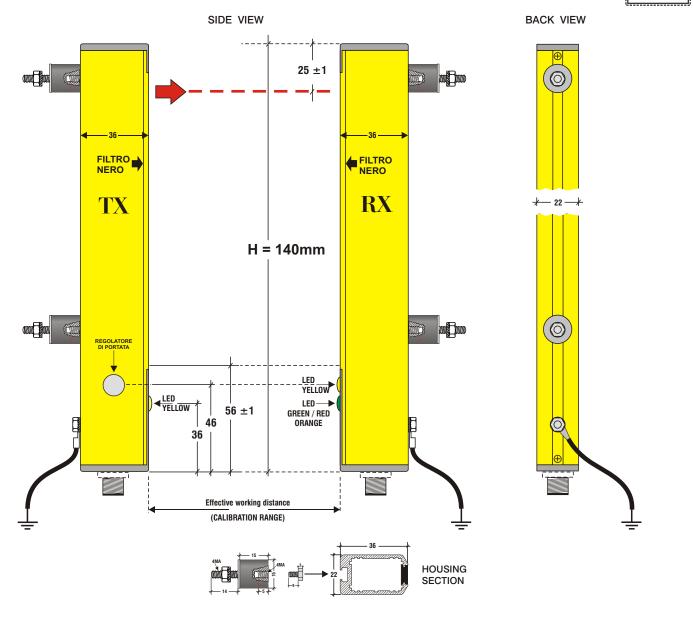




Via Pergolesi 30 - 20851 LISSONE (MB) - www.elindco.it

VERSION MOUNTING SOLUTION "SEA" (OPTIONAL)

Fig.3



Note:

With the SEA fixing solution, a number of anti-vibration elastic supports proportional to the total height H, are inserted at the factory in the rear rail of the light curtain, as shown in Fig.3.

The antivibrating elastic supports can slide freely in the rear guide so as to facilitate the final mounting at the desired points.

This solution allows to reduce the total dimensions while maintaining the ability to meet the mechanical vibrations.

Additional antivibrating elastic supports can be requested by the customer when ordering.



HOW TO ORDER LC3 - P001

OPTIONS

SRS	Manual Restart
SEA	Antivibrating elastic supports (see Fig.3)
CB60 IP67	IP67 protection in transparent cylindric
CB60 IP69K	IP69K protection in transparent cylindric

ACCESSORIES

COD 5	Fully shielded cable PUR/PP - lenght 10 meters pre-wires with connector female straight M12 5 poles (non included in the supply)
COD 8	Fully shielded cable PUR/PP - lenght 10 meters pre-wires with connector female straight M12 8 poles (non included in the supply))
BOX 2/4 (*)	External control unit for TYPE 4 upgrading
BOX - MUT	External control unit for neutralization MUTING
SPV100	Mirror column for enclosures (depending on the HP protected of the light curtain, check on the respective technical sheet SPV100 the HU of the mirror)
SPV100 PLUS	Mirror column UNBREAKABLE for enclosures (depending on the HP protected of the light curtain, check on the respective technical sheet SPV100PLUS the HU of the mirror)
вто	Orientable Ground Base in INOX 135x150mm to use with SPV100 - SPV100 PLUS
COLV	Triangular column to allocate the light curtain for construction enclosures
COLV + BTO	Triangular column to V + Orientable Ground Base in INOX 135x150mm to use with SPV100 - SPV100 PLUS
KIT - 8A	Kit of N°. 8 antivibrating elastic supports including the respective screws to be applied to SMO brackets (upper / lower) as shown in Fig.2

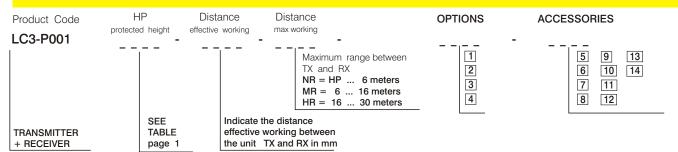
HOW TO ORDER THE OPTIONS and THE ACCESSORIES

	İ	
SRS		1
SEA		2
CB60 IP67		3
CB60 IP69K		4

INSERT NUMBER CORRESPONDING IN ORDER LIGHT CURTAIN

COD 5	
COD 8	
BOX 2/4	
BOX MUT	
SPV100	
SPV100 PLUS	
вто	
COLV	
COLV + BTO	

HOW TO ORDER THE LIGHT CURTAIN



KIT - 8A

<u>Example</u>

LC3 - P001 - 1000 - NR

OPTIONS

1 2 - -

ACCESSORIES 5 6 7 - - - - - - -



Via Pergolesi 30 - 20851 LISSONE (MB) - www.elindco.it